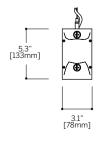



## clearline PFNDANT

The ClearLine pendant is an elegant and refined option for direct and indirect illumination in offices or reception desks. Adjustable accent downlights are provided with independent aiming mechanism. ClearLine pendant mounts via aircraft cable. The mounting height is adjusted without tools.









Consult factory for LED options







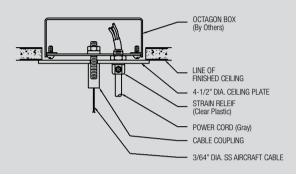




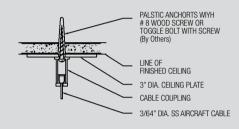




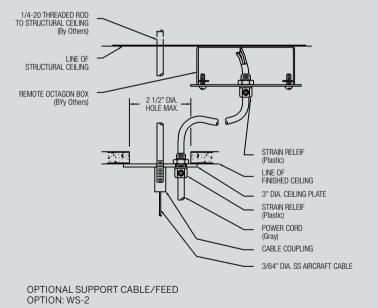




STANDARD SUPPORT CABLE/FEED OPTION: WS-1



SUPPORT CABLE, OPTION: S-1




2 1/2"DIA. HOLE MAX. 1/4-20 THREADED ROD TO STRUCTURAL CEILING (By Others) LINE OF FINISHED CEILING 3" DIA. CEILING PLATE CABLE COUPLING 3/64" DIA. SS AIRCRAFT CABLE

SUPPORT CABLE, OPTION: S-2

CEILING PLATE AVAILABLE IN: Clear Anodized ALUMINIUM - TO MACH FIXTURE - STANDARD CUSTOM COLOR - SELECT FROM STANDARDS

- NOTE: \* CABLE COUPLINGS ARE AVAILABLE IN NICKEL FINISH ONLY
- \* SUPPORT CABLE AND POWER CORD 50" LONG STANDARD



Series	
CL2P	Pendant
CL2W	Wall
CL2S	Surface

* Fixture Length	
3 36" 40 1x14Watt/65 4 48" 402 2x14Watt/65 6 72" 41 1x24Watt H0/6 8 96" 412 2x24Watt H0/6 9 108" 42 1x21Watt/65 10 120" 422 2x21Watt/65 12 144" 423 3x21Watt/65 43 1x39Watt H0/6 432 2x39Watt H0/6 433 3x39Watt H0/6 434 4x39Watt H0/6 434 1x28Watt/65 442 2x28Watt/65	
4 48" 402 2 x 14 Watt / G5 6 72" 41 1 x 24 Watt H0 / G 8 96" 412 2 x 24 Watt H0 / G 9 108" 42 1 x 21 Watt / G5 10 120" 422 2 x 21 Watt / G5 12 144" 423 3 x 21 Watt / G5 424 4 x 21 Watt / G5 43 1 x 39 Watt H0 / G 432 2 x 39 Watt H0 / G 433 3 x 39 Watt H0 / G 434 4 x 39 Watt H0 / G 435 4 4 x 28 Watt / G5 446 1 x 28 Watt / G5 447 2 x 28 Watt / G5	
6 72" 41 1x24Watt H0 / 6 8 96" 412 2x24Watt H0 / 6 9 108" 42 1x21Watt / 65 12 144" 422 2x21Watt / 65 424 4x21Watt / 65 43 1x39Watt H0 / 6 432 2x39Watt H0 / 6 433 3x39Watt H0 / 6 434 4x39Watt H0 / 6 434 1x28Watt / 65 442 2x28Watt / 65	
8 96" 412 2 x 24 Watt H0 / 6 9 108" 42 1 x 21 Watt / 65 10 120" 422 2 x 21 Watt / 65 424 4 x 21 Watt / 65 43 1 x 39 Watt H0 / 6 432 2 x 39 Watt H0 / 6 433 3 x 39 Watt H0 / 6 434 4 x 39 Watt H0 / 6 435 4 4 x 28 Watt / 65 446 2 x 28 Watt / 65	
9 108" 42 1 x 21 Watt / G5 10 120" 422 2 x 21 Watt / G5 12 144" 423 3 x 21 Watt / G5 424 4 x 21 Watt / G5 43 1 x 39 Watt H0 / G 432 2 x 39 Watt H0 / G 433 3 x 39 Watt H0 / G 434 4 x 39 Watt H0 / G 435 4 4 x 39 Watt H0 / G 446 1 x 28 Watt / G5 447 2 x 28 Watt / G5	5
10 120" 422 2 x 21 Watt / G5 12 144" 423 3 x 21 Watt / G5 424 4 x 21 Watt / G5 43 1 x 39 Watt H0 / G 432 2 x 39 Watt H0 / G 433 3 x 39 Watt H0 / G 434 4 x 39 Watt H0 / G 444 1 x 28 Watt / G5 442 2 x 28 Watt / G5	<b>5</b> 5
12 144" 423 3 x 21 Watt / G5 424 4 x 21 Watt / G5 43 1 x 39 Watt H0 / G 432 2 x 39 Watt H0 / G 433 3 x 39 Watt H0 / G 434 4 x 39 Watt H0 / G 44 1 x 28 Watt / G5 442 2 x 28 Watt / G5	
424  4 x 21 Watt / G5  43  1 x 39 Watt H0 / G  432  2 x 39 Watt H0 / G  433  3 x 39 Watt H0 / G  434  4 x 39 Watt H0 / G  44  1 x 28 Watt / G5  442  2 x 28 Watt / G5	
43	
432 2 x 39 Watt H0 / 6 433 3 x 39 Watt H0 / 6 434 4 x 39 Watt H0 / 6 44 1 x 28 Watt / G5 442 2 x 28 Watt / G5	
433 3 x 39 Watt H0 / G 434 4 x 39 Watt H0 / G 44 1 x 28 Watt / G5 442 2 x 28 Watt / G5	5
434	5
44 1 x 28 Watt / G5 442 2 x 28 Watt / G5	5
442 2 x 28 Watt / G5	5
443 3 x 28 Watt / G5	
3 X 20 Wall / U)	
444 4 x 28 Watt / G5	
446 6 x 28 Watt / G5	
448 8 x 28 Watt / G5	
45 1 x 54 Watt H0 / G	5
452 2 x 54 Watt H0 / G	5
453 3 x 54 Watt H0 / G	5
454 4 x 54 Watt H0 / G	5
456 6 x 54 Watt H0 / G	5
458 8 x 54 Watt H0 / G	5

*	Diffuser				
00	None				
SA	Clear Satin Acrylic				
SW	Satin White Opal Acrylic				
СХ	Extruder Aluminum Cover				

Reflector

AR	Asymmetric Reflector						
SR	Symmetric Reflector						
*	Accent Downlight						
00	NONE						
80	1 x 50 Watt MR16 / GU5.3 *Please specify spacing and location						
91	1 x 39 Watt MR16, MH / GX10 *Please Specify spacing and location						

<sup>\*</sup> Consult the factory for LED lamping options

MS

Monopoint Steng Socket
\*Please specify spacing and location

*	Suspension / Mounting					
SM	Surface Mounted					
C	Cable Suspension					
S	Stem Suspension					
WS	Wall Small Bracket					

*	Cable Support / Power Feed
01	Option: WS-1
02	Option: WS-2

*	Cable Support
03	Option: S-1
04	Option: S-2

*	Voltage
1	120 Volts
2	277 Volts
U	120/277 Volts

*	Circuit
1	Single
2	Dual
3	Triple
D	Dimming
2D	Dual Dimming
EM	Emergency Ballast

*	Finish
16	Clear Anodized Aluminum
21	Painted White
22	Painted Custom Color

<sup>\*</sup> Consult the factory for LED lamping options

Series	Fixture Length	Uplight Lamping	Uplight Diffuser	Uplight Reflector	Downlight Lamping	Downlight Diffuser	Downlight Reflector	Accent Downlight	Suspension/ Mounting	Cable Support / Power Feed	Cable Support	Voltage	Circuit	Finish