

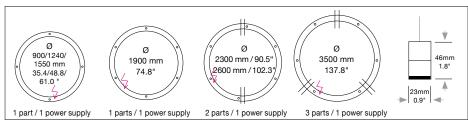
## inter•lux

# DOPPIO DIRECT



Housing: Circular aluminum profile with integrated acrylic cover on the downside.

Design: SATTLER



Sizes	Size: L x W x H mm	inches	LED Watt	Lumen 1)	weight	kg <sup>2)</sup> /	lbs <sup>2)</sup>	Item No.	LED	Dimming	LED	Finishes	Power Supply cable	Mounting Version
Direct	Ø 900 mm Ø 1240 mm Ø 1550 mm Ø 1900 mm Ø 2300 mm Ø 2600 mm Ø 3500 mm	35.4" 48.8" 61.0" 74.8" 90.5" 102.3" 137.8"	55 72 88 110 140 165 210	2,352 3,027 3,931 4,592 5,975 6,702 8,753	9 10 11 12 19 21 29	/ / / /	19.8 22.0 24.3 26.5 41.9 46.3 63.9	779. 780. 781. 782. 783. 784. 785.	x x. x x. x x. x x. x x. x x. x x.	x x. x x. x x. x x. x x.	x x. x x. x x. x x. x x. x x. x x.	x x. x x. x x. x x. x x. x x. x x.	X X X. X X X. X X X. X X X. X X X. X X X.	x x x x x x
LED 24V CRI > 90 *CRI > 80	(ED)	Warm-white Neutral-white Extra warm-v	e white	3000 4000 2700 2200	K K K	( <b>(S</b> 1 (Op (Op	tandard) otional) otional) otional)	X X X. X X X. X X X. X X X.	30. 40. 27. 22.	x x. x x. x x. x x.	X X. X X. X X. X X.	x x. x x. x x. x x.	X X X. X X X. X X X. X X X.	X X X X
Dimming	C	Dimmable 0 dimmable 0 dimmable possible	ossible)	ry)		(Op	andard) tional) tional)	x x x. x x x. x x x.	x x. x x. x x.	51. 31. 71.	00. 00. 00.	x x. x x. x x.	x x x. x x x. x x x.	x x x
Finishes (Standard)	11 (Optional) white		sh-finished anth	nracite c	32 Procodile plack		33 sand silver fine textured							
		*22, 27 Ring aluminum pol Top cover black	fine	etextured	XX Custon		fine textured	xxx.	x x.	x x.	x x.		xxx.	х
	Z 70 (Optional) Silver current carrying steel bunting Versions F, K, R, T ction blank	Z71 Z Z white gre	bla 75 Z	73 lick 76 leen				xxx.	xx.	xx.	x x.	x x.		х













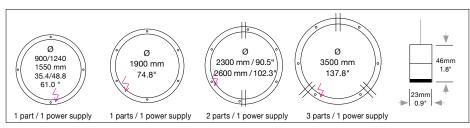


## **DOPPIO** DIRECT

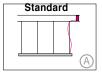


Housing: Circular aluminum profile with integrated acrylic cover on the downside.

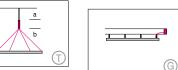
Design: SATTLER



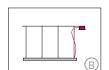
#### **Mounting Version**



up to Ø 1900 mm / 74.8° 4-point suspension up to Ø 3500 mm/137.8" 6-point suspension with external power supply unit in suspended ceiling



up to Ø 1900 mm / 74.8" up to 0 1900 mm / 74.8" Suspension with pendant canopy PB 366 and current-carrying steel cables. (a) 5000 mm / 196.8" + (b) 3000 mm / 118.1" Not in combination with RGB

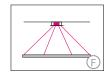


up to Ø 1900 mm / 74.8" 4-point suspension up to Ø 3500 mm/137.8" 6-point suspension with external power supply unit in separate canopy

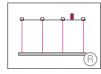


up to Ø 1900 mm / 74.8" suspension through canopy

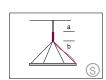
up to Ø 2600 mm / 102.3° Direct ceiling mounting (white) 50mm / 1.9" with external power supply unit in separate canopy



up to Ø 1900 mm / 74.8" 4/6 current-carrying steel cables. Not in combination with RGB



up to Ø 1900 mm / 74.8" Suspension with 4/6 current-carrying steel cables and cavity wall box. Not in connection with RGB.

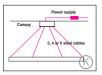


up to Ø 1900 mm / 74.8" Suspension with pendan canopy PB 366 and steel cables and steel cables (a) 5000 mm/ 196.8" + (b) 3000 mm / 118.1"





up to Ø 2600 mm / 102.3" Direct ceiling mounting 50mm / 1.9" with external power supply unit in suspended ceiling



up to Ø 1900 mm / 74.8" Suspension point as clam ping unit with 4/6 cables and remote technical unit in suspended ceiling.

Item No.	LED	Dimming	LED	Finishes	Power Supply cable	Mounting Version		
xxx.	x x.	x x.	x x.	x x.	xxx			

A, B, G, H, R = Distance of external power supply unit to light fixture max. 10m / 394".

E, F, S, T, K = Minimum suspension height half the diameter of light fixture, maximum suspension height two times diameter of light fixture

Including steel cable suspension 5000mm/197"; Version F,R 3000mm/118"; Version S,T 5000 + 3000mm / 197"+118" and/or power supply cable 5000mm/197"



## Dimensions of external power supply units



#### Size mm / inch For use with

W **DE 1F** 360 x 150 x 85 mm / 14.2 x 5.9 x 3.3" **A,G,R,K** (up to Ø 1500 mm)

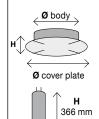
**DE 2F** 360 x 300 x 85 mm / 14.2 x 11.8 x 3.3"

Mounting Version

A,G,R,K (up to Ø 3500 mm)

(K)

Body Ø 133mm / 5.2"



### Complete order number

Dimensions of canopy Size mm / inch Ø cover plate / body / H

For use with Mounting Version

S, T

Х

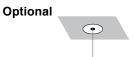
**DB 230** Ø 230 / 210 / 60 mm / 9.5 / 8.3 / 2.3" **B, E, F, H** (Ø 900 mm) **DB 290** Ø 290 / 260 / 60 mm / 11.4 x 10.2 / 2.3" **B, E, F, H** (up to Ø 1550)

**DB 350** Ø 350 / 320 / 60 mm / 13.7 x 12.5 / 2.3" **B, F, H** (up to Ø 3500 mm)

PB 366 Ø 90 H 366 mm / 3.5 x 14.4" 14.4" Ø body 90 mm / 3.5

Canopy finish: white (11) contact factory for other finishes USA/Canada: Canopy mounts to 4" octagonal junction box.

Input voltage for all external power supply units and canopy is  $\,120\,/\,277\,\,VAC\,\,50/60\,\,Hz$ 



#### Ceiling mounting version A, G

200. 00. 00. 00. 11 (white)

Ceiling opening for power supply cable. Existing of cavity ceiling box with 80mm / 3.1" round metal cover. Powder coated in white, fine textured. Applicable to mounting version A, G.









Conforms to UL-STD 1598 Certified to CSA-STD C22.2